



## DEPARTMENT REPORT

August 2021

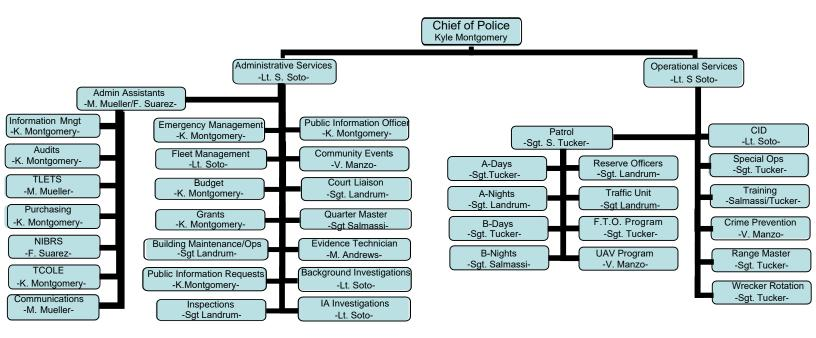
Prepared by:

Kyle Montgomery

Chief of Police

#### **ADMINISTRATIVE**

## **Organizational Chart**



## **PATROL**

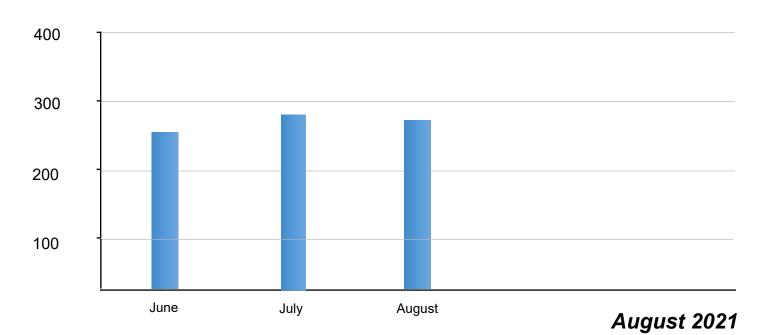
## **CALL BREAKDOWN**

	July	August	MONTHLY CHANGE
EMERGENCY	16	21	+5
NON-EMERGENCY	270	248	-22

## **CALLS FOR SERVICE**

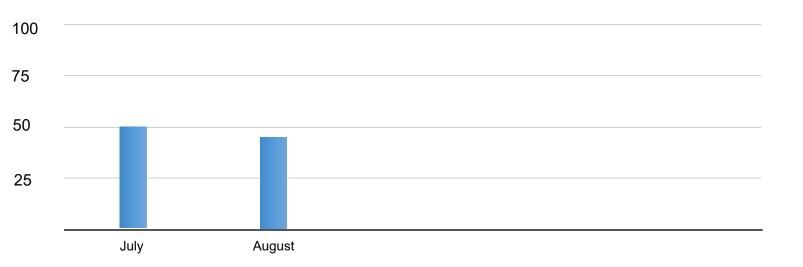
	June	July	August
Total Calls for Service	254	286	269

<sup>\*</sup>The total calls for service include all priorities, event entries, and officer initiated calls.



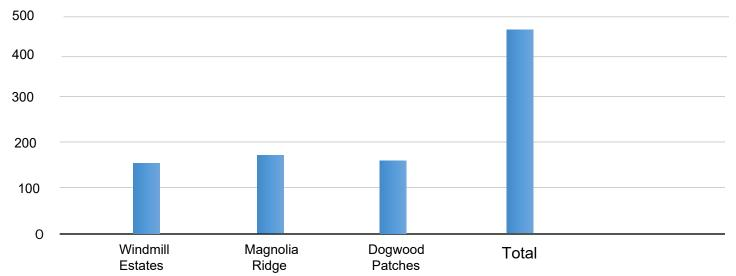
#### **OFFENSE REPORTS**

	July	August
Report Totals	50	44



## **RESIDENTIAL PATROLS**

	Windmill Estates	Magnolia Ridge	Dogwood Patches
July	126	143	119
August	145	175	155



## **CALL TOTALS**

OFFENSES	July	August	MONTHLY CHANGE
Burglary of a Vehicle	0	0	-4
Burglary of a Building	1	0	-1
Burglary of a Habitation	1	0	-1
Theft	0	0	-
Fraud/Forgery	2	2	-
Criminal Mischief	2	5	+3
Robbery	0	0	-
Assault/Family Violence	1	1	-
Death Investigation	0	0	-
Sexual Assault	0	0	-
Motor Vehicle Crash	11	13	+2
Alarms	23	15	-8
Medical calls	9	13	+6
Welfare Checks	7	11	+4
Disturbances	2	1	-1
Assist Outside Agency	12	7	-5
Narcotics	8	12	+4
DWI	5	10	+5
Suspicious Person/Vehicle	8	8	-

## **CRIMINAL ARRESTS**

	July	August	MONTHLY CHANGE
TOTAL ARRESTS	16	28	+12
NARCOTICS	8	12	+4
DWI	5	10	+5

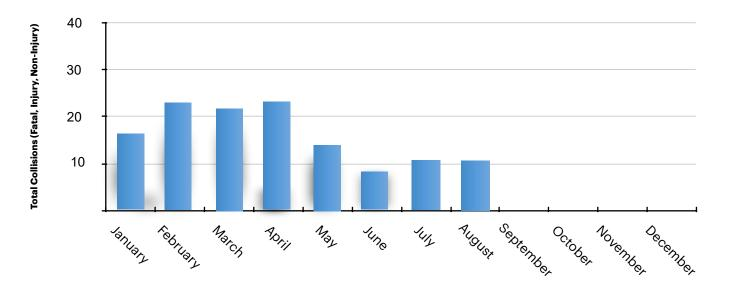
## TRAFFIC CONTACTS BY RACE

	Asian Pacific	Black	Hispanic	Alaskan Indian	White
July	8	25	99	0	259
August	10	44	133	1	321
Change	+2	+19	+34	-1	+62

#### **TRAFFIC CRASHES**

	July	August	MONTHLY CHANGE
Fatal	1	0	-1
Injury	1	0	-1
Non-Injury	10	13	+3

## **TRAFFIC CRASH TREND 2021**



## TRAFFIC ENFORCEMENT

	July	August	MONTHLY CHANGE
FM 1488	251	358	+107
FM 1774	91	99	+8
Magnolia Blvd	96	104	+8
Buddy Riley	54	63	+8
Nichols Sawmill	18	22	+4
Total Violations	485	646	+161

## **COMMERCIAL PATROLS**

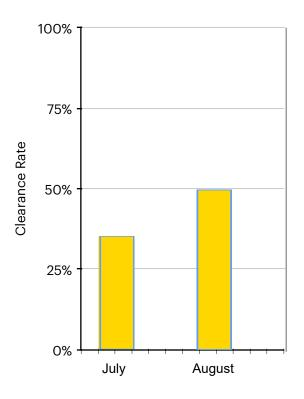
	July	August
Business Checks	553	732
Business Contacts	40	49
Totals	593	781

## **CRIMINAL INVESTIGATIONS**

	July	August	MONTHLY CHANGE
Assault	1	1	-
Sexual Assault	0	0	-
Robbery	0	0	-
Death	0	0	-
Persons Crime Totals	1	1	-
Burglary-Building	1	0	+1
Burglary-Vehicle	0	0	-
Burglary- Habitation	1	1	-
Theft	0	0	-
Property Crime Totals	2	1	+1
TOTALS	3	2	

	June	August	MONTHLY CHANGE
Hit and Run Crashes	0	0	-
Financial Crime	0	3	+3
Criminal Mischief	1	0	-1
Arrests/Warrants	3	4	

## **CASE CLEARANCE RATES**



	June	August	MONTHLY CHANGE
Total Offenses	10	8	-2
Cleared	3	4	+1
Monthly Clearance Rate	30%	50%	+20%

## Arrest Report Count

#### **MAGNOLIA POLICE DEPARTMENT**

From: 01/01/2021 To: 09/01/2021

<u>Offense</u>	<u>Jan.</u>	Feb.	Mar.	Apr.	<u>May</u>	<u>Jun.</u>	<u>Jul.</u>	Aug.	Sep.	Oct.	Nov.	Dec.	<u>Total</u>
2021	0	•	•		•	•	•	•	•	•	•		4
ABANDON ENDANGER CHILD CRIMINAL NEGLIGENCE	0	0	0	1	0	0	0	0	0	0	0	0	1
ABANDON ENDANGER CHILD W/OUT INTENT TO RETURN	0	0	1	0	0	0	0	0	0	0	0	0	1
AGG ASSAULT W/DEADLY WEAPON	0	0	2	0	0	0	0	0	0	0	0	0	2
ASSAULT BY CONTACT FAMILY/HOUSEHOLD MEMBER/DATING RELATIONSHIP	I	0	0	0	0	0	0	0	0	0	0	0	1
ASSAULT CAUSES BODILY INJURY FAMILY	1	1	0	0	1	0	0	0	0	0	0	0	3
ASSAULT FAMILY/HOUSEHOLD MEMBER W/PREV CONV	0	0	0	0	1	0	0	0	0	0	0	0	1
ASSAULT PUBLIC SERVANT	0	1	0	0	0	0	0	0	0	0	0	0	1
BURGLARY OF BUILDING	0	0	0	1	0	0	0	0	0	0	0	0	1
BURGLARY OF VEHICLE	0	0	0	0	0	1	0	0	0	0	0	0	1
CRIMINAL MISCHIEF >=\$100<\$750	2	0	0	0	0	0	0	0	0	0	0	0	2
CRIMINAL MISCHIEF >=\$2,500<\$30K	0	0	1	0	0	0	0	0	0	0	0	0	1
CRIMINAL MISCHIEF >=\$750<\$2,500	0	0	0	0	1	0	0	0	0	0	0	0	1
CRIMINAL TRESPASS	0	0	0	0	1	0	0	0	0	0	0	0	1
DRIVING WHILE INTOXICATED	5	2	9	10	5	6	3	6	0	0	0	0	46
DRIVING WHILE INTOXICATED 2ND	2	4	2	3	2	1	1	1	0	0	0	0	16
DRIVING WHILE INTOXICATED 3RD OR MORE	3	0	1	0	1	1	0	1	0	0	0	0	7
DRIVING WHILE INTOXICATED BAC >= 0.15	0	1	0	0	0	0	0	1	0	0	0	0	2
DRIVING WHILE INTOXICATED W/CHILD UNDER 15 YOA	0	0	1	0	1	1	0	1	0	0	0	0	4
DRIVING WHILE INTOXICATED/OPEN ALCH CONTAINER	1	0	0	1	2	0	1	0	0	0	0	0	5
DRIVING WHILE LICENSE INVALID W/PREV CONV	0	0	1	0	0	0	0	0	0	0	0	0	1
EVADING ARREST	0	1	0	0	1	0	0	1	0	0	0	0	3
EVADING ARREST DET W/PREV CONVICTION	0	0	0	0	0	0	1	0	0	0	0	0	1
EVADING ARREST DET W/VEH	0	1	0	1	0	0	0	1	0	0	0	0	3
FAIL TO IDENTIFY FUGITIVE INTENT GIVE FALSE INFO	0	1	0	0	0	0	0	0	0	0	0	0	1
FAIL TO STOP AND RENDER AID-MISDEMEANOR	1	0	0	0	0	0	0	0	0	0	0	0	1
FORGERY FINANCIAL INSTRUMENT >=\$100<\$750 IAT	0	1	0	0	0	0	0	0	0	0	0	0	1
FRAUD USE/POSS IDENT INFO # ITEMS 50 OR MORE	0	0	0	1	0	0	0	0	0	0	0	0	1
FRAUD USE/POSS IDENTIFYING INFO # ITEMS 5<10	0	0	0	0	0	1	0	0	0	0	0	0	1
HARASSMENT OF PUBLIC SERVANT	0	2	0	0	0	0	0	0	0	0	0	0	2
INTERFER W/PUBLIC DUTIES	0	0	0	0	0	0	1	0	0	0	0	0	1
INTOXICATED ASSAULT W/VEHICLE SBI	0	0	0	0	0	1	0	0	0	0	0	0	1
MAN DEL CS PG 1>=4G<200G	3	0	0	0	0	0	0	2	0	0	0	0	5
MAN DEL CS PG 2>=400G	1	0	0	0	0	0	0	0	0	0	0	0	1

Offense	<u>Jan.</u>	Feb.	Mar.	Apr.	<u>May</u>	Jun.	<u>Jul.</u>	Aug.	Sep.	Oct.	Nov.	Dec.	<u>Total</u>
MAN DEL CS PG 2>=4G<400G	3	0	0	0	0	0	0	0	0	0	0	0	3
POSS CS PG 1 <1G	2	2	3	1	4	3	3	4	0	0	0	0	22
POSS CS PG 1 >= 1G<4G ANALOGUE	0	0	0	0	1	0	0	0	0	0	0	0	1
POSS CS PG 1 >=1G<4G	1	0	0	2	1	0	2	0	0	0	0	0	6
POSS CS PG 1>=4G<200G	2	1	0	0	0	0	0	1	0	0	0	0	4
POSS CS PG 1A <20 AU	0	0	0	0	1	0	0	0	0	0	0	0	1
POSS CS PG 2 <1G ANALOGUE	1	0	0	0	1	1	0	0	0	0	0	0	3
POSS CS PG 2 >= 1G<4G	2	2	1	1	1	1	0	0	0	0	0	0	8
POSS CS PG 2 >=4G<400G	0	0	0	0	1	1	1	1	0	0	0	0	4
POSS CS PG 2< 1G	0	1	0	1	1	1	0	2	0	0	0	0	6
POSS CS PG 2>=4G<400G ANALOGUE	0	0	0	0	1	0	0	0	0	0	0	0	1
POSS CS PG 3 <28G	1	0	0	1	0	0	0	1	0	0	0	0	3
POSS CS PG 3>=28G<200G	0	0	0	0	1	0	0	0	0	0	0	0	1
POSS MARIJ <2OZ	3	2	2	3	1	6	2	1	0	0	0	0	20
POSS MARIJ >20Z<=40Z	1	1	0	0	0	0	0	0	0	0	0	0	2
POSS MARIJ >4OZ<=5LBS	3	0	0	0	0	0	0	0	0	0	0	0	3
POSS MARIJ >50LBS<=2,000	1	0	0	0	0	0	0	0	0	0	0	0	1
POSSESSION OF NARCOTIC PARAPHERNALIA	0	1	0	0	0	1	0	0	0	0	0	0	2
PUBLIC INTOXICATION	1	0	0	0	1	1	0	0	0	0	0	0	3
TAMPER W/GOVERNMENT RECORD	0	0	0	0	1	0	0	0	0	0	0	0	1
THEFT OF FIREARM	0	0	0	0	0	1	0	0	0	0	0	0	1
THEFT PROP <\$2,500 2/MORE PREV CONV	0	1	0	0	0	0	0	0	0	0	0	0	1
UNAUTHORIZED USE OF A VEHICLE	0	1	0	0	0	0	0	0	0	0	0	0	1
UNL CARRY HANDGUN LIC HOLDER	0	1	0	0	0	0	0	0	0	0	0	0	1
UNL CARRYING WEAPON	3	2	3	0	1	1	1	4	0	0	0	0	15
UNL POSS FIREARM BY FELON	0	0	0	0	2	0	0	0	0	0	0	0	2
Total	44	30	27	27	35	29	16	28	0	0	0	0	236

# Call Type Report MAGNOLIA POLICE DEPARTMENT

From: 08/01/2021 To: 08/31/2021

Call Type Description	Number of Calls
911 Hang up	1
Administration	13
Alarm	15
Arrest-Class A	3
Arrest-Class B	4
Arrest-Felony	12
Arrest-Warrant	1
Assault	1
Assist Magnolia PD	48
Assist Outside Agency	7
ATL/BOLO	7
Building Check	6
Business Check	732
Business Contact	49
Civil	2
Commercial Patrol	8
Criminal Mischief	1
Disturbance in Progress	5
Found Property	1
Fraud	2
Information	24
Medical Call	13
MISCELLANEOUS	3
Missing Person-Juve	1
Motorist Assist	1
MVA-Minor	13
Open Door	1

# Call Type Report MAGNOLIA POLICE DEPARTMENT

From: 08/01/2021 To: 08/31/2021

Call Type Description	Number of Calls
OTHER	1
Residential Patrol-Dogwood Patches	155
Residential Patrol-Magnolia Ridge	175
Residential Patrol-Windmill Estates	145
Routine Patrol	163
SELECT	7
SHOTS FIRED	3
STALLED VEHICLE	1
Suspicious Person	3
Suspicious Vehicle	5
Towed Vehicle	2
Traffic Hazard	6
Training	2
Unity Park Patrol	36
Vacation Watch	21
Welfare Check	11

